# The Learning Trajectory

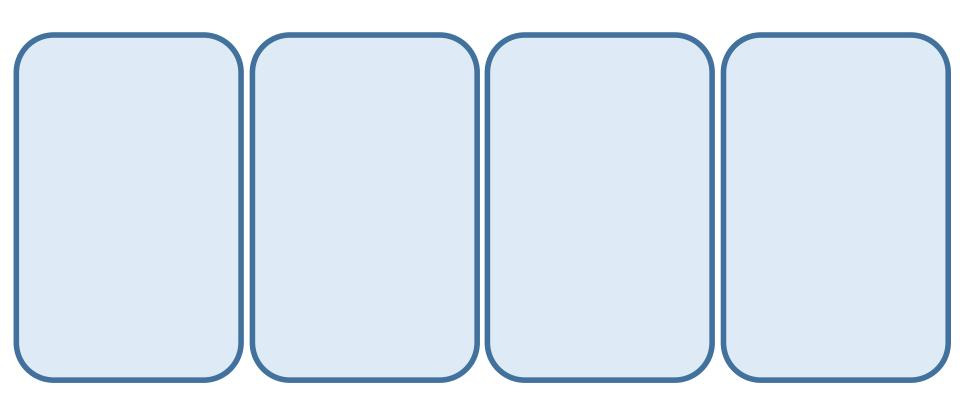
Dr. Jared Cooney Horvath

PhD, MEd, BAMF




# The Science of Learning Group


www.science of learning.com. au



# The Learning Trajectory



Question
What is Learning?



#### A neuroscientist:

"When an axon of cell A is near enough to excite a cell B and repeatedly or persistently takes part in firing it, some growth process or metabolic change takes place in one or both cells such that A's efficiency, as one of the cells firing B, is increased."

(Hebb 1961)

## A cognitive psychologist:

"the process by which a relatively stable modification in stimulus-response relation is developed as a consequence of functional environmental interaction via the senses."

(Sheldon 1996)

An educator:

"A process whereby knowledge is created through the transformation of experience."


(Kolb 1984)

A Student:

"What I do for Homework."


# Architecture

Form First




# Architecture

<u>Form</u> First




# Architecture

<u>Form</u> First



# Louis Sullivan

Form Follows <u>Function</u>




# Louis Sullivan


Form Follows <u>Function</u>




# Form Follows Function



# Form Follows Function



Why Does this Matter?



#### **FORM**

What do I do?

FORM FOLLOW FUNCTION

What do I want!?



**VERB** 

**PURPOSE** 



Orally describe the steps involved in the scientific method.



Orally **describe** the steps involved in the scientific method.



VERB MUST BE ACTIVE &
EXTERNALLY OBSERVABLE OR
MEASURABLE!

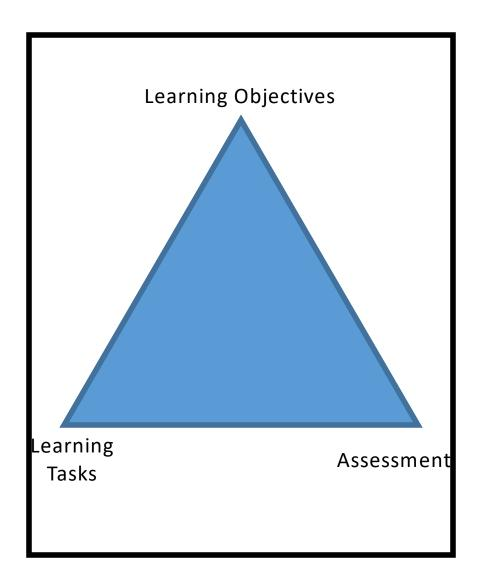


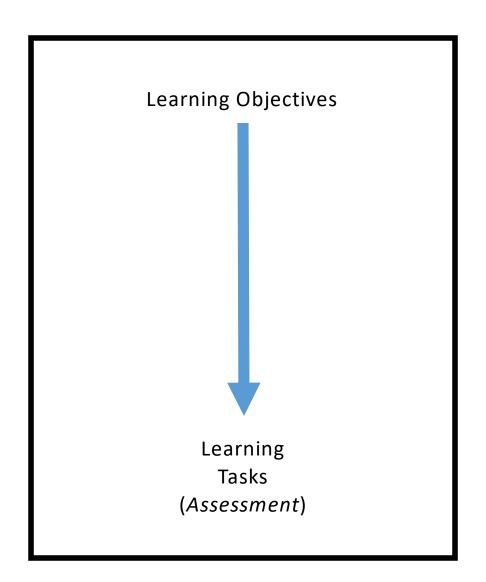
### Task

VERB MUST BE ACTIVE &
EXTERNALLY OBSERVABLE OR
MEASURABLE!

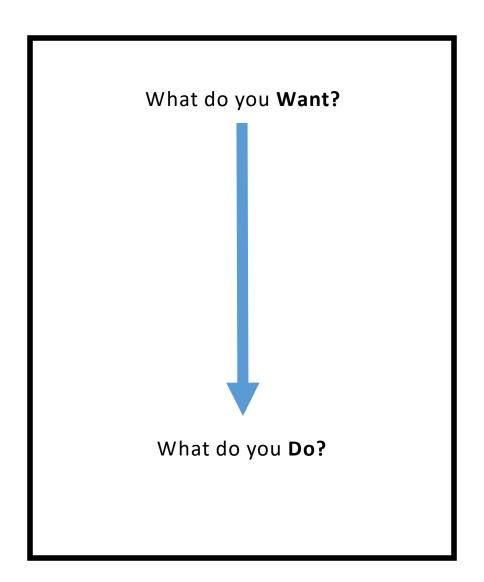








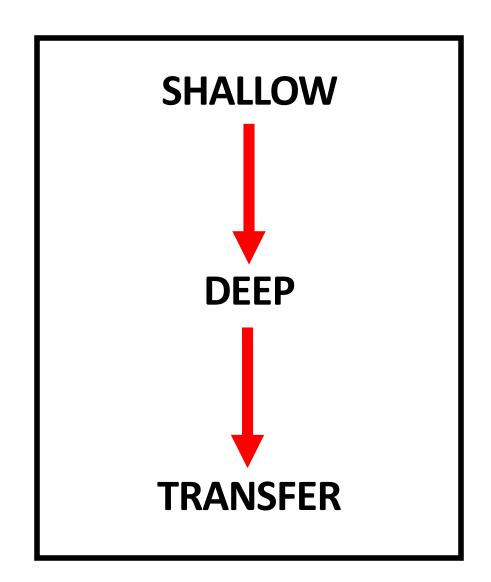
Alignment



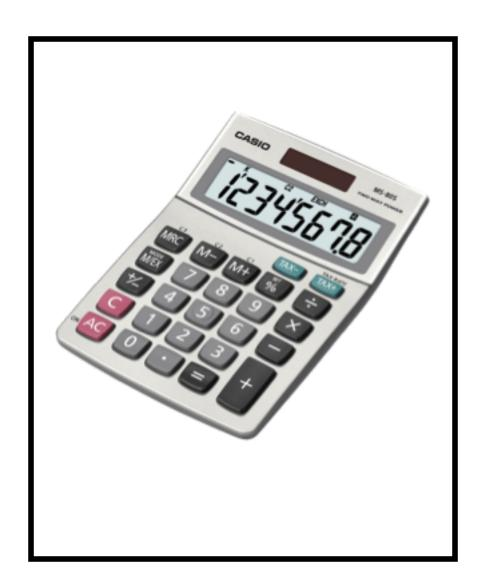
Orally **describe** the steps involved in the scientific method.




The Learning Trajectory



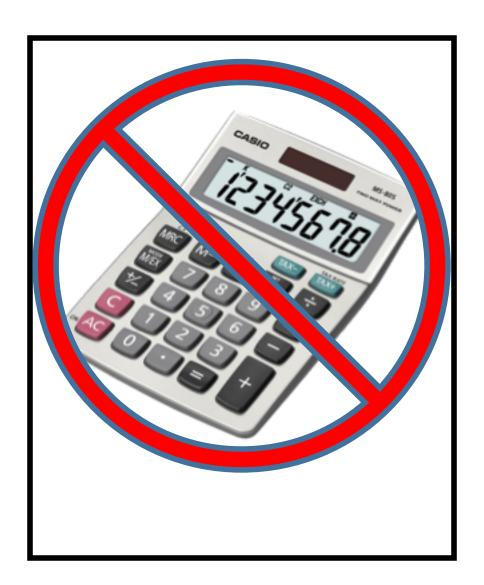
The Big Secret





31 COKE **BEER** 


The Big Secret



# PREBLE

## **Basic Learning Process**

Retrieval (Surface)
Comprehension (Deep 1)
Analysis (Deep 2)
Utilization (Deep 3)
Transfer



#### **Basic Learning Process**


Retrieval (Surface)

Comprehension (Deep 1)

Analysis (Deep 2)


Utilization (Deep 3)

Transfer



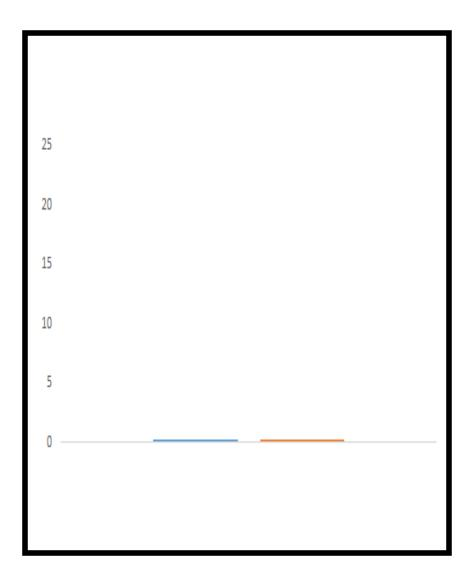
## A Quick Passage...

Facts Always Precede Skills



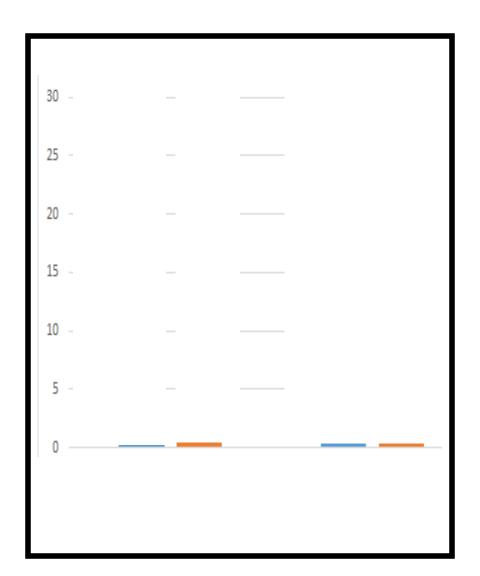
### A Quick Passage...

Facts Always Precede Skills



### A Quick Passage...

Facts Always Precede Skills



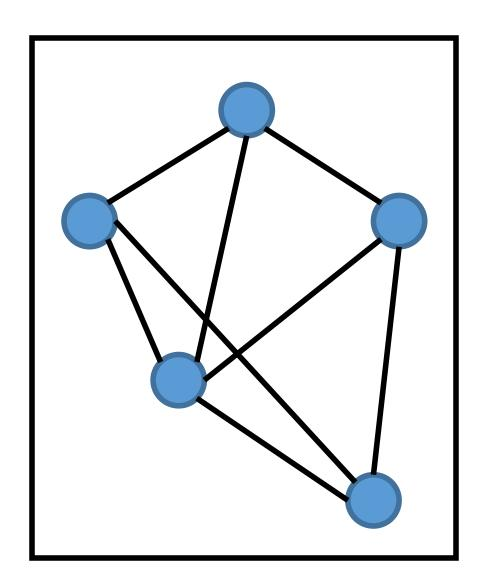
## **Declarative Memory**

*Episodic Semantic* 



Memory


Exposure & Repetition



# **A GAME**

31 COKE **BEER** 

# **A GAME**

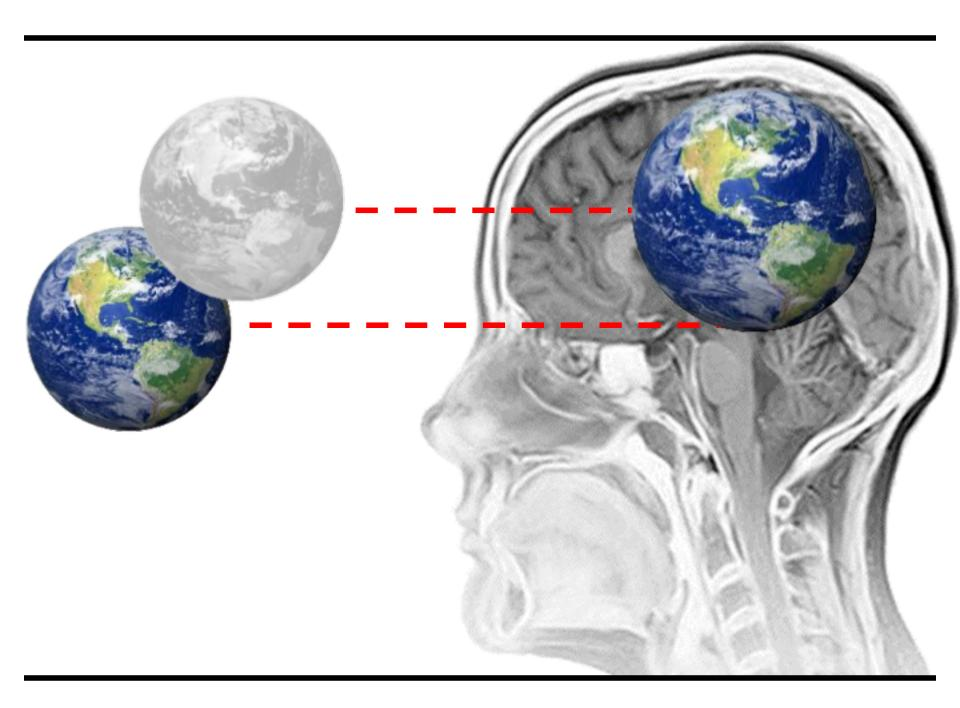


# Finish These...









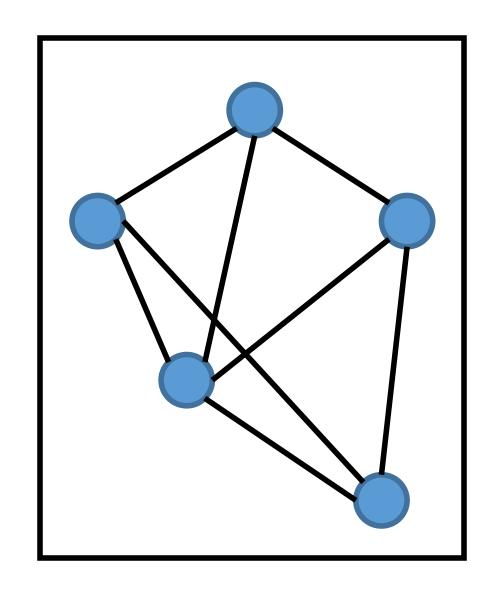
### Memory

Exposure & Repetition

**ACTIVE** 

**RECALL** 

PARTICIPATION & THOUGHT



# Retrieval (surface)

## **VERBS**

Define Point Out

Arrange Find

List Reproduce

Recall Sort Out

Quote Tell

Name Order

Repeat Memorize

Describe Recognize

## **Shallow Learning (Facts)**

## STRATEGIES / TASKS

Multiple Choice

Free-Recall

Sacavenger Hunt

Illustrations

**Analogies** 



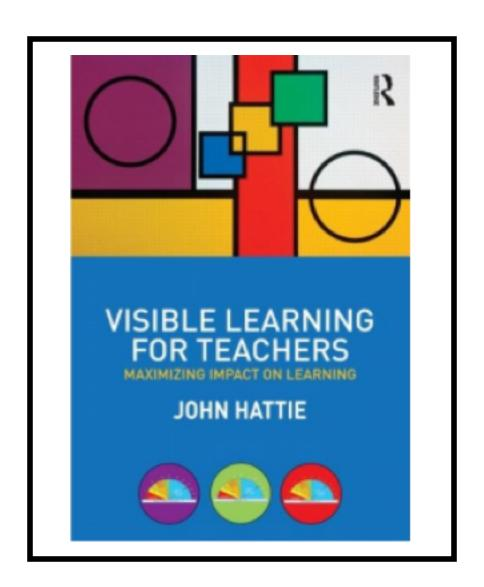
#### **Evidence**

Surface Learning = 93%

**Direct Instruction** 

Class Size

Homework




#### What About...

**Problem Based Learning** 

**Inquiry Learning** 

**Immersion Learning** 

**Exploratory Learning** 



#### **Basic Learning Process**

Retrieval (Surface)

Comprehension (Deep 1)

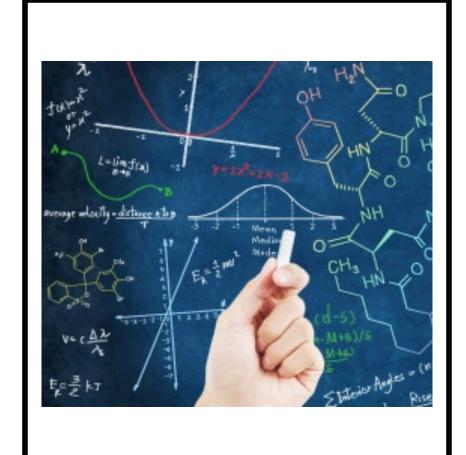
Analysis (Deep 2)

**Utilization** (Deep 3)

Transfer

**THINKING** 


(hint: no additional facts needed)

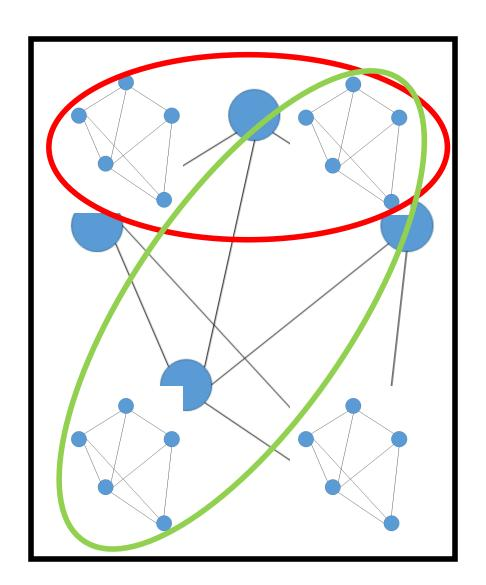


#### **Basic Learning Process**

Surface = **WHAT** you Know (Facts)

Deep = **HOW** do you understand it and what are you going to **DO** with it? (Concepts)






**FSRIYVFPACQMO** 

**FYIRSVPFAQCOM** 

FYI RSVP FAQ COM

FYI RSVP FAQ COM

## Chunking



Level 1



Level 1



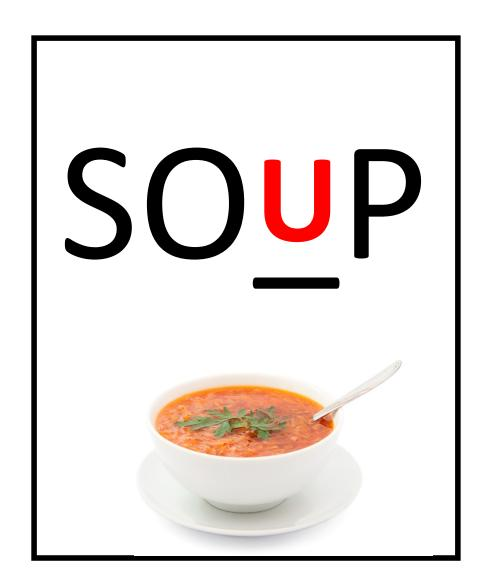
#### Level 1

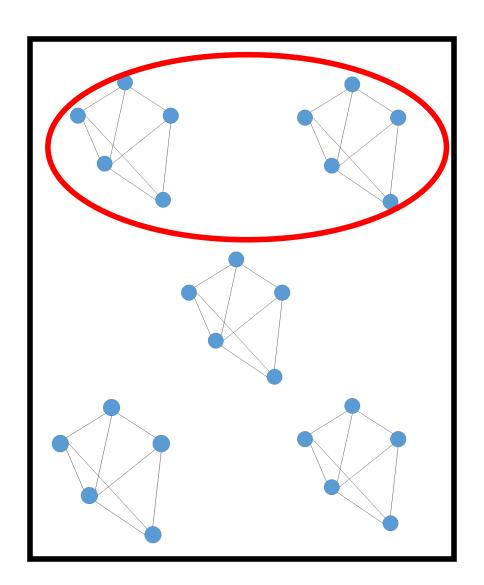


Level 1



#### Level 1





Level 1



# Comprehension (Deep 1)

## **VERBS**

Paraphrase Associate

Classify Restate

Distinguish Identify

Interpret Estimate

Examine Explain

Express Discuss

Summarize Indicate

## Comprehension (Deep 1)

## STRATEGIES / TASKS

See – Think – Wonder

Zoom In

Think – Puzzle – Explore

Chalk Talk

321 Bridge

**Compass Points** 

**Explanation Game** 

Map

Diagram

Oral Report

Discussion board

Pre-Quiz

**Own Statement** 

Match


**Word Search** 


Level 2

Elaboration & Connection

(Analysis)








#### **The Learning Pit**

Concepts - Not Facts!



Level 2

Elaboration & Connection

(Analysis)



# **Analysis (Concepts 2)**

### **VERBS**

Combine Interrogate

Contrast Deconstruct

Adapt Discriminate

Modify Appraise

Separate Arrange

Question Categorize

Criticize Re-Build

# Anaysis (Concepts 2)

## STRATEGIES / TASKS

Headlines

**CSI** 

Concept Map

Connect – Extend - Challenge

The 4 C's

Micro-Lab

I Used to Think

Questioning

**Problems** 

**Case Studies** 

**Stories** 

**Critical incidents** 

Discussion

**Counter Debate** 

Propaganda

Peer Teaching



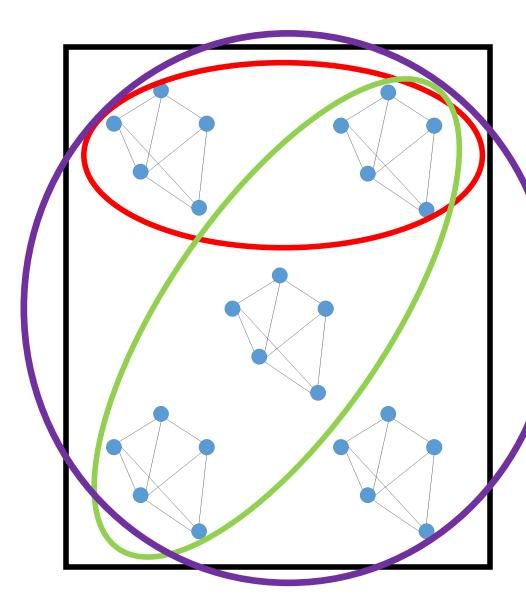
Level 3

Context & Personalization

(Utilizaton)



### Concepts



# <u>Utilization (Deep 3)</u>

### **VERBS**

**Design** Conclude

**Explain** Convince

Hypothesize Employ

Experiment Justify

Test Predict

Defend Rank

Prove Rate

## <u>Utilization (Deep 3)</u>

## STRATEGIES / TASKS

What Makes you Say That?

Step Inside

Red Light, Yellow Light

Claim, Support, Question

Tug of War

Word – Phrase - Sentence

Project

**Problems** 

**Experiments** 


**Creative Expression** 

Intervention


Articles

Invent


Surface = Facts (Answers – Clear Y/N)



Deep = Concepts (Answer-less - Unclear Y/N)



Deep = Concepts (NO ADDITIONAL FACTS NEEDED)




Retrieval (Surface)

Comprehension (Deep 1)

Analysis (Deep 2)

Utilization (Deep 3)

Transfer




### **Near Transfer**




#### Far Transfer

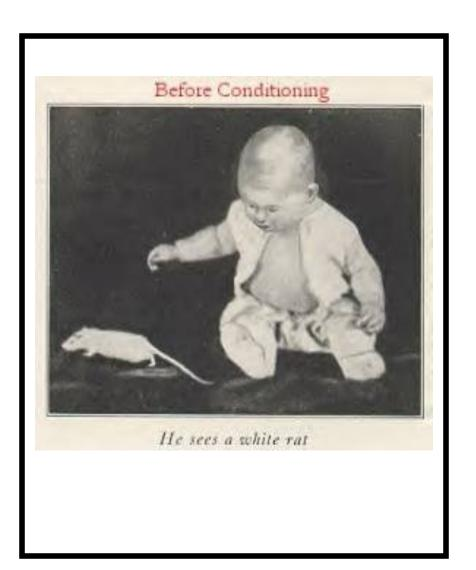


Secret...



#### 3 Transfer Lessons













### **Bottom Up Practice**



Bottom Up Practice

Near Transfer



**Top Down Learning** 




Top Down Learning
Far Transfer



#### 3 Transfer Lessons

1) Transfer <u>narrows</u> with competence.



**Two Questions** 



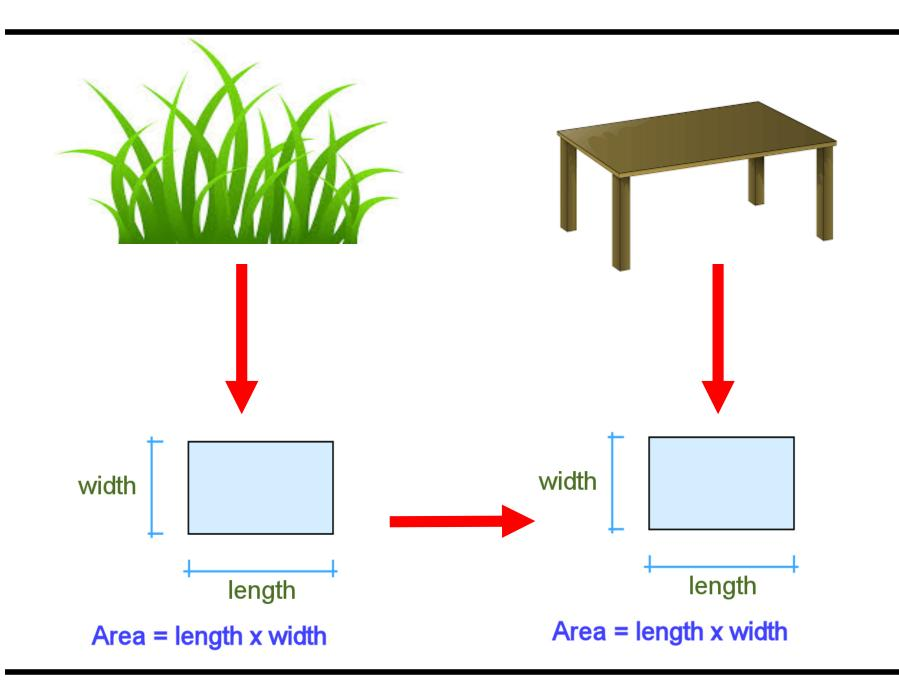
Two Questions

Surface Structure

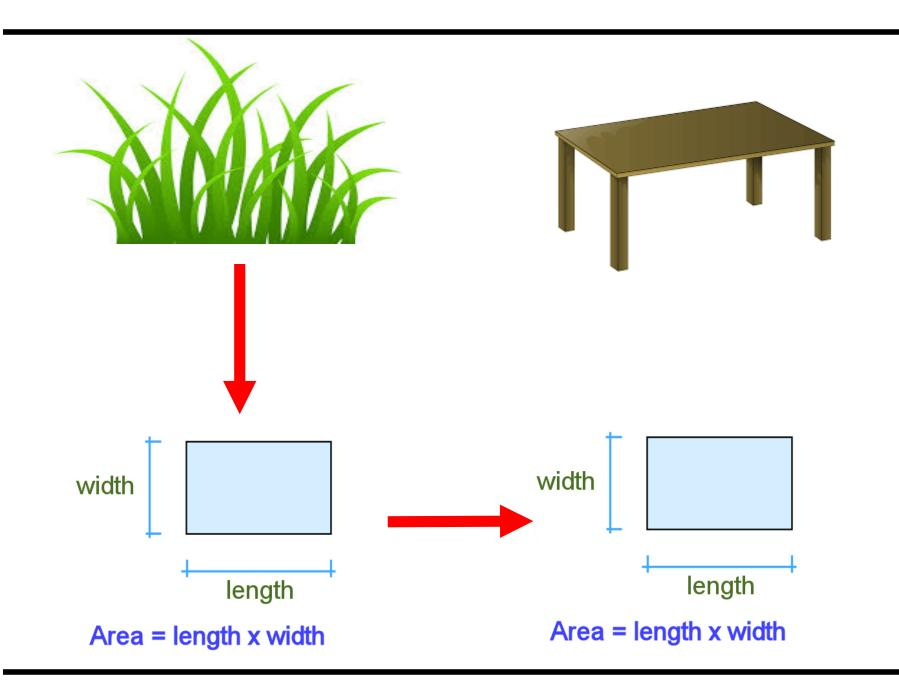
Vs

Deep Structure






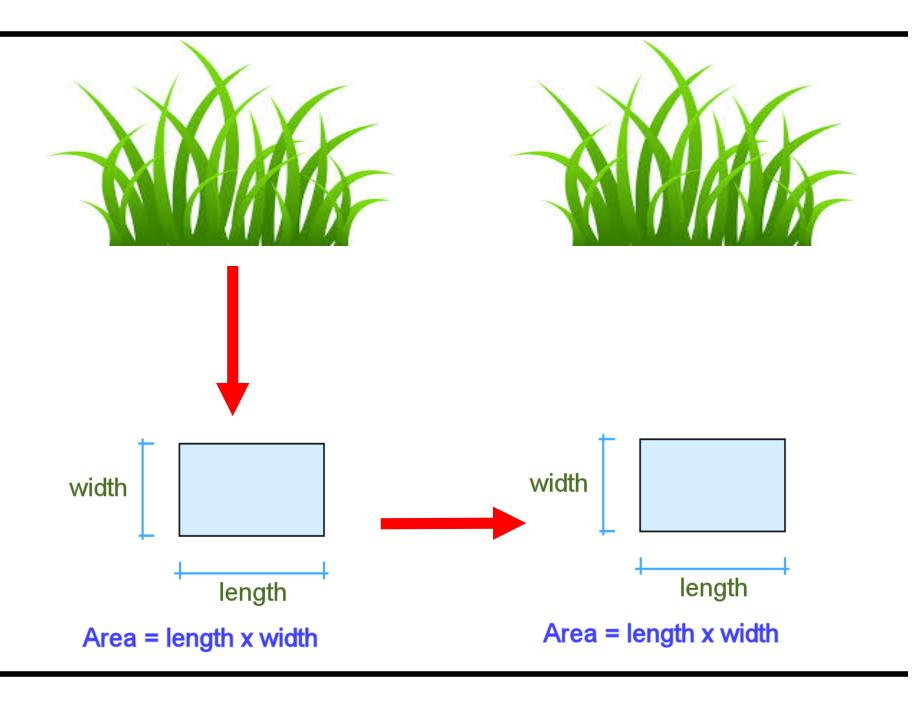
# **A GAME**



#### 3 Transfer Lessons


- 1) Transfer <u>narrows</u> with competence.
  - 2) Deep structure transfer requires surface knowledge of BOTH domains.





#### 3 Transfer Lessons

- 1) Transfer <u>narrows</u> with competence.
  - 2) Deep structure transfer requires deep knowledge of BOTH domains.
- 3) Shallow structures can confuse deep structures.



2 Secrets

EXPLICIT

&

PRACTICED



# <u>Transfer</u>

### **VERBS**

Apply Evaluate

**Derive** Create

Generalize Build

**Utilize** Predict

Select Discover

Extend Implement

Predict Operate

# Transfer Transfer

STRATEGIES / TASKS

**Explicit Comparison** 

**Contrast** 

Embrace Error / Failure

**Forecast** 

Project

Simulations

Outreach

**But First...** 

**VERB** 

**PURPOSE** 



One Last Thing...

Retrieval (Shallow)

Comprehension (Deep 1)

Analysis (Deep 2)

Utilization (Deep 3)

Transfer

Orally describe the steps involved in the scientific method...

to demonstrate recall of relevant facts (shallow)



One Last Thing...

Retrieval (Shallow)

Comprehension (Deep 1)

Analysis (Deep 2)

Utilization (Deep 3)

Transfer

Orally describe the steps involved in the scientific method...

to convince another of your understanding (utilization)



One Last Thing...

Retrieval (Shallow)

Comprehension (Deep 1)

Analysis (Deep 2)

Utilization (Deep 3)

Transfer

Orally describe the steps involved in the scientific method...

to recognize any commonalities or patterns (comprehension)



#### **But First...**

What's the objective?

(VERB + LEVEL)



**But First...** 

Retrieval (Shallow)

Comprehension (Deep 1)

Analysis (Deep 2)

**Utilization** (Deep 3)



Remember...



## Task

Using the same objective, develop a totally different task!



#### Meta...

Analyze MY Task! (What was my learning objective: verb + level?)

IDENTIFY (facts)
ANALOGY (deep 1)




Meta...

Did anyone notice...





## Form Follows Function



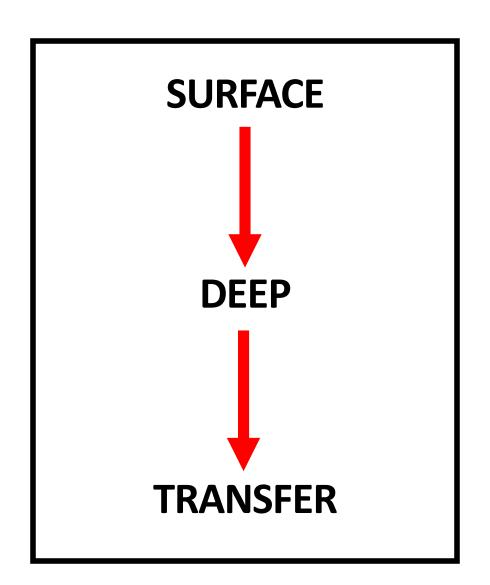
## **Learning Objectives**

**VERB** 

**PURPOSE** 



The Learning Trajectory




Remember...



You are an Expert!



#### **DIFFERENTIATION!?**



#### T. Hanks

Jared.Cooney.Horvath@
gmail.com

<u>www.scienceoflearning.</u> <u>com.au</u>

